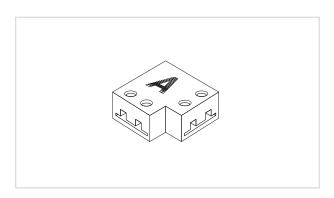
AmpChamp™ LED Tape Light & Wire Corner Connector



The compact, capable, safe, and versatile AmpChamp LED tape light and wire connector provides secure connections between LED tape light sections, between tape light and wire, or between pairs of wire leads. AmpChamp fits easily into many aluminum channels with diffusers. Pre-installed 3M VHB tape provides an excellent strain relief.

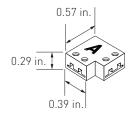


Each connector includes a mounting clip, (4) spade connectors for use with stranded wire, and a mini screwdriver.

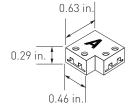
TECHNICAL INFORMATION

Voltage	12-24V DC
Max. Current	8A*
Mounting	3M [™] VHB tape (pre-installed)
Max. Wire Gauge	16 AWG
Compatible Wire	Solid core, tinned, stranded

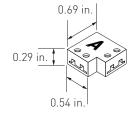
*For Class 2 compliance, circuits are limited to 5A (12V) and 4A (24V). Note: Pre-installed 3M VHB tape adds approximately 0.04 in. in height. 3M VHB tapes can be removed if tape light does not fit into channel.



AL-01-01-9900-L AL-01-02-9900-L AL-01-51-9900-L

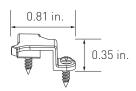


AL-01-07-9900-L AL-01-08-9900-L AL-01-15-9900-L AL-01-16-9900-L AL-01-19-9900-L



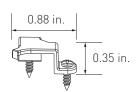
AL-01-04-9900-L AL-01-05-9900-L AL-01-79-9900-L AL-01-80-9900-L AL-01-81-9900-L AL-01-82-9900-L

MOUNTING CLIPS



Compatible with:

AL-01-01-9900-L
AL-01-02-9900-L
0.35 in. AL-01-51-9900-L



Compatible with:

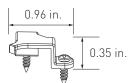
AL-01-07-9900-L

AL-01-08-9900-L

AL-01-15-9900-L

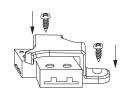
AL-01-16-9900-L

AL-01-19-9900-L



Compatible with:

AL-01-04-9900-L
AL-01-05-9900-L
AL-01-79-9900-L
AL-01-80-9900-L
AL-01-82-9900-L
AL-01-82-9900-L



ALLOY LED® Specifications

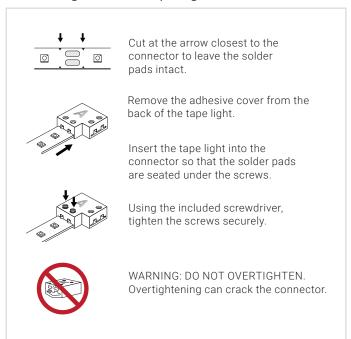
PRODUCT INFORMATION

Item Number	Compatible Tape Light	Dimensions (W x L x H)
AL-01-01-9900-L	PrimaLine 1.5	0.39 x 0.57 x 0.28 in.
AL-01-02-9900-L	PrimaLine 3	0.39 x 0.57 x 0.28 in.
AL-01-04-9900-L	PrimaLine 1.5 XT	0.54 x 0.69 x 0.28 in.
AL-01-05-9900-L	PrimaLine 3 XT	0.54 x 0.69 x 0.28 in.
AL-01-07-9900-L	PrimaLine 5.5 LP	0.46 x 0.63 x 0.28 in.
AL-01-08-9900-L	PrimaLine 2.7 LP	0.46 x 0.63 x 0.28 in.
AL-01-15-9900-L	PrimaLine 4.4 Gen 2	0.46 x 0.63 x 0.28 in.
AL-01-16-9900-L	PrimaLine 4.4 XT Gen 2	0.46 x 0.63 x 0.28 in.
AL-01-19-9900-L	PrimaLine 7	0.46 x 0.63 x 0.28 in.
AL-01-51-9900-L	PrimaLine 3 SE	0.39 x 0.57 x 0.28 in.
AL-01-79-9900-L	Varien 1.2 XT	0.54 x 0.69 x 0.28 in.
AL-01-80-9900-L	Varien 2.7	0.54 x 0.69 x 0.28 in.
AL-01-81-9900-L	Varien 5.5	0.54 x 0.69 x 0.28 in.
AL-01-82-9900-L	Varien 8	0.54 x 0.69 x 0.28 in.
AL-02-01-9900-L	Radialux 2.2 RGB	0.55 x 0.78 x 0.29 in.
AL-02-02-9900-L	Radialux 4.4 RGB	0.55 x 0.78 x 0.29 in.
AL-02-03-9900-L	Radialux 4.4 RGBW	0.67 x 0.90 x 0.29 in.
AL-02-06-9900-L	Radialux 5.9 RGBW	0.67 x 0.90 x 0.29 in.

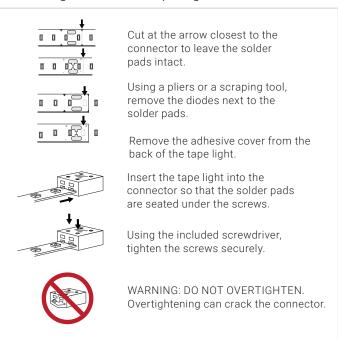
INSTRUCTIONS

NOTE: Check polarity of the tape light and/or wires: (+) and (-) symbols on the tape should match POSITIVE (red) and NEGATIVE (black) wires. NOTE: Ensure all components are installed in accordance with the current National Electric Code (NEC), and UL safety standards.

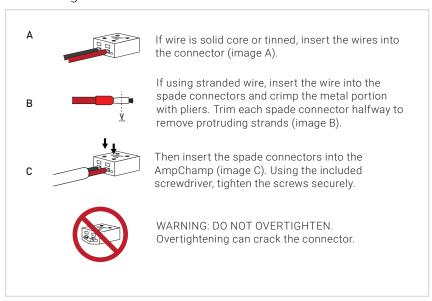
Connecting Standard Tape Light



Connecting Low-Profile Tape Lights

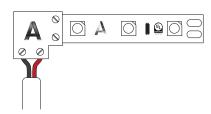


Connecting Wire



CONFIGURATIONS

Tape to Hard-Wired Power Connection

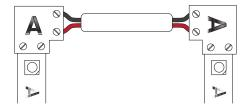


Tape-to-Tape Connection

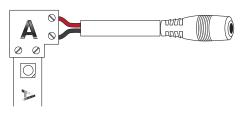


Flexible Jumper Connection

*Two AmpChamps Required



Tape to DC Plug Connection



Wire to Wire Connection

